1) What's ORCID?

ORCID is ...

The database of individual researcher's research activities

- The "ORCID iD" which is unique to each individual eliminates the problems of the same names, common in other databases, and allows others to distinguish your own research activities.
- The source of all records is indicated, ensuring the authenticity of the records through the notation of the data source name.
 - * Data registration by yourself is also possible (with some exceptions).
- > The ORCID records can be linked to various databases.
- In addition to your research activities such as publication information, your peer-review records are also registered if the journals take that option (confidentiality is maintained).

Anyone can register for free. It only takes a minute to register!

2) How to create your ORCID iD

https://orcid.org/



Select language and start your registration





SIGN IN/REGISTER English V

ABOUT FOR RESEARCHERS

MEMBERSHIP

DOCUMENTATION

RESOURCES

NEWS & EVENTS



Distinguish yourself in three easy steps

ORCID provides a persistent digital identifier (an ORCID iD) that you own and control, and that distinguishes you from every other researcher. You can connect your iD with your professional information — affiliations, grants, publications, peer review, and more. You can use your iD to share your information with other systems, ensuring you get recognition for all your contributions, saving you time and hassle, and reducing the risk of errors.

FIND OUT MORE ABOUT OUR MISSION AND VALUES



2





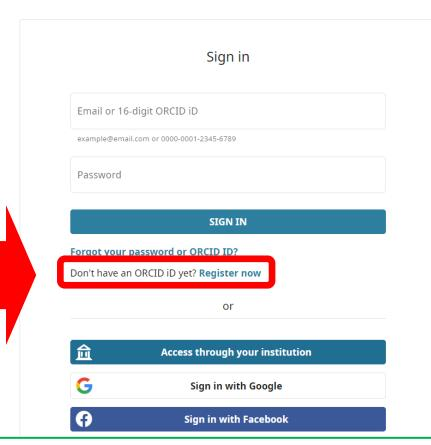


English 🗸

Search...

Q

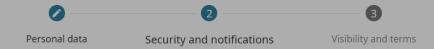
ABOUT FOR RESEARCHERS MEMBERSHIP DOCUMENTATION RESOURCES NEWS & EVENTS

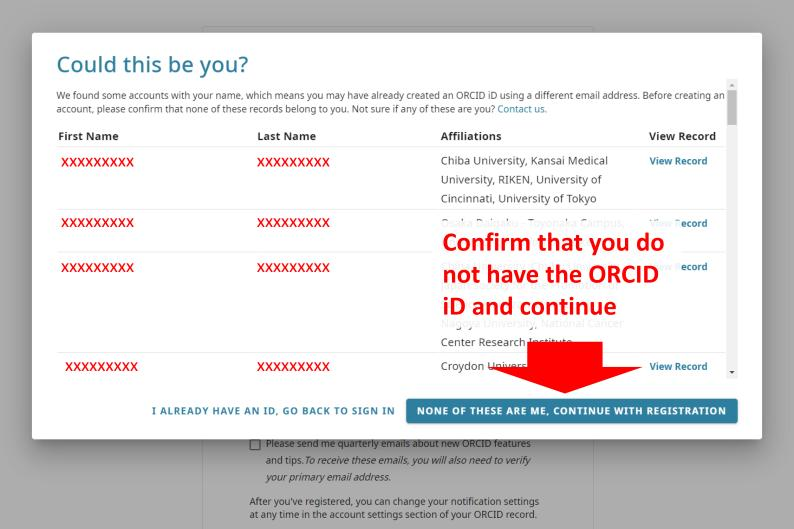


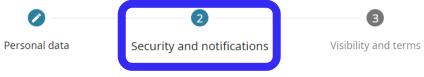
Start from here

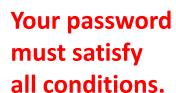


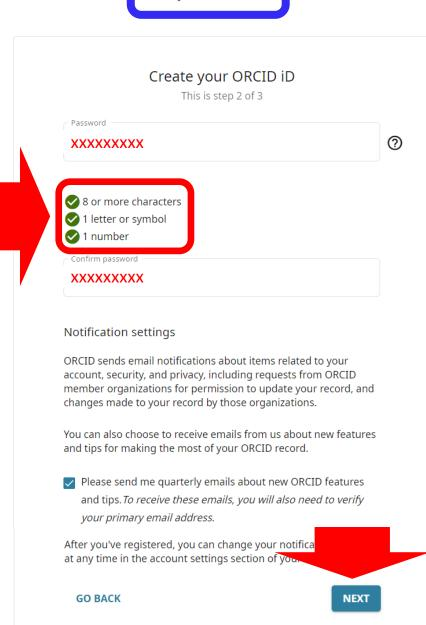
Create your ORCID i	D
Per ORCID's terms of use , you may only registe for yourself. Already have an ORCID iD? Sign I n	
First name XXXXXXXXX	②
Last name (Optional)	
Primary email	
xxxxxxxx@xxx.xxx.yyy	
Confirm primary email XXXXXXXXXX @ XXX.XXX. YYY	
Additional email (Optional)	o
+ Add another email	Fill in the form and go next
GO BACK	NEXT

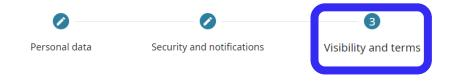


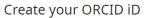












This is step 3 of 3

Visibility settings

Your ORCID iD connects with your ORCID record that can contain links to your research activities, affiliations, awards, other versions of your name, and more. You control this content and who can see it

By default, what visibility should be given to new items added to your ORCID Record?

- Everyone (87% of users choose this)
- Trusted Organizations (5% of users choose this)
- Only me (8% of users choose this)

More information on visibility settings

Terms of Use

- I posent to the privacy policy and terms of use and agree to my data being publicly accessible where marked as "Visible to E eryone".
- I ponsent to my data being processed in the United States.



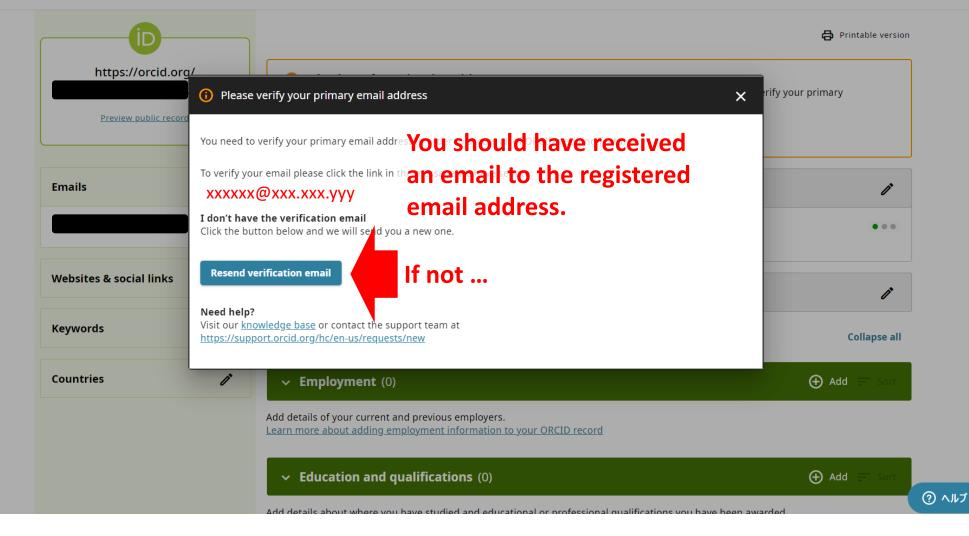


Check all and go next

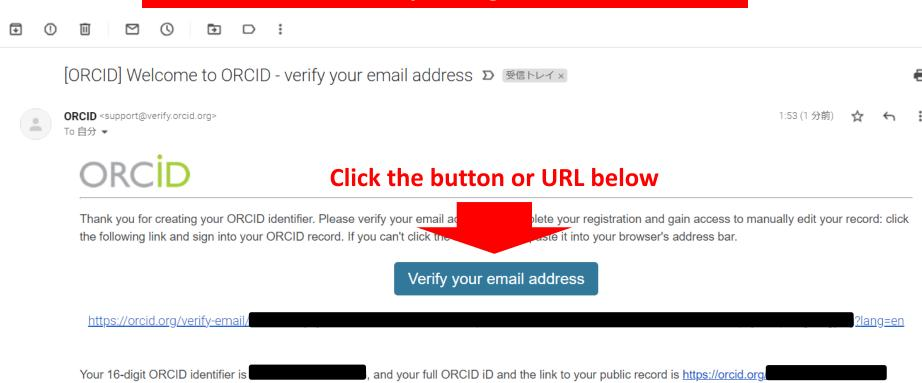
GO BACK

REGISTER

Choose your preference



The email delivered to your registered email address



Next steps:

1. Add more information to your ORCID Record

Access your ORCID record at https://orcid.org/my-orcid and add more information to your record. If you haven't already done so, we strongly recommend that you add more than one email address to your account, since our system checks names and email addresses to prevent the creation of duplicate records.

Funders, publishers, universities, and others use the information contained in your ORCID record to help reduce the record-keeping they ask from you. Increase the information you can share by adding other names you are known by, professional information such as your affiliation, biography, and keywords, funding you have received, and works you have created or contributed to your record.

See our tips for six things to do now that you have an ORCID iD. For tips on adding information to your ORCID record see: https://support.orcid.org/hc/ articles/360006896894

2. Use your ORCID iD when publishing, applying for grants, and more

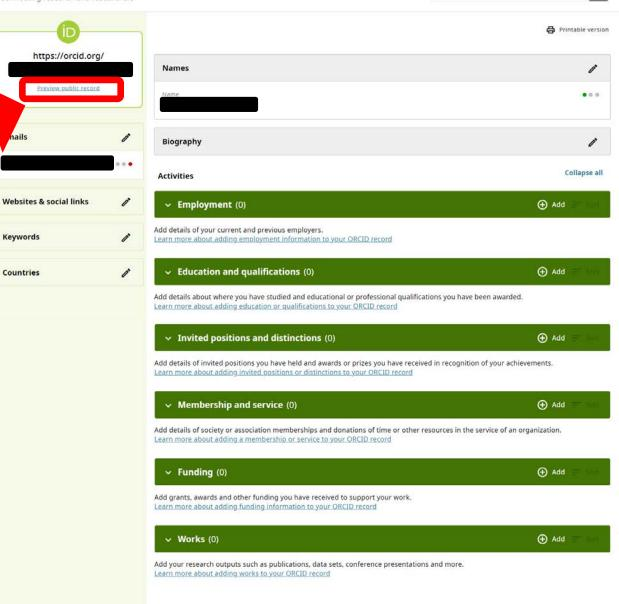




English V



You may see the Website which other people see your information on by clicking here



https://orcid.org/xxxx-xxxx-xxxx

This 16-digit number "ORCID identifier" is the unique number to identify you.





o You are previewing the public version of your record xxxx-xxxx-xxxx Edit this record



13,784,682 ORCID iDs and counting. See more statistics

A Printable version





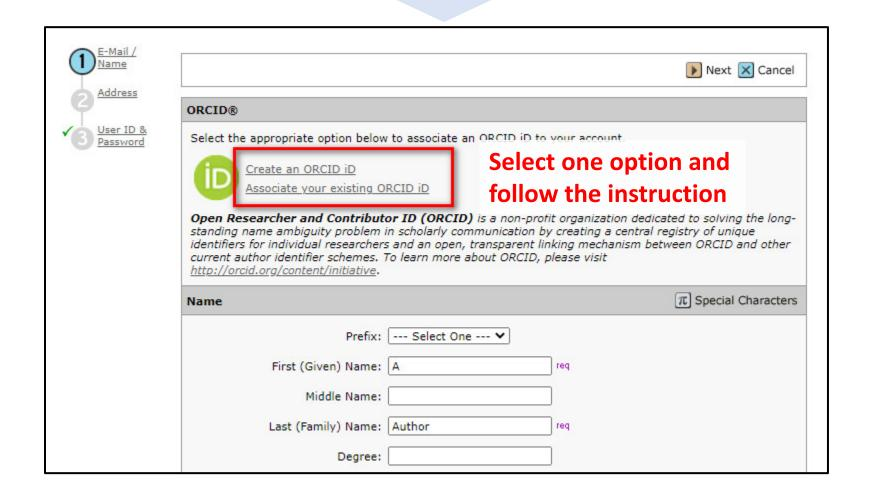


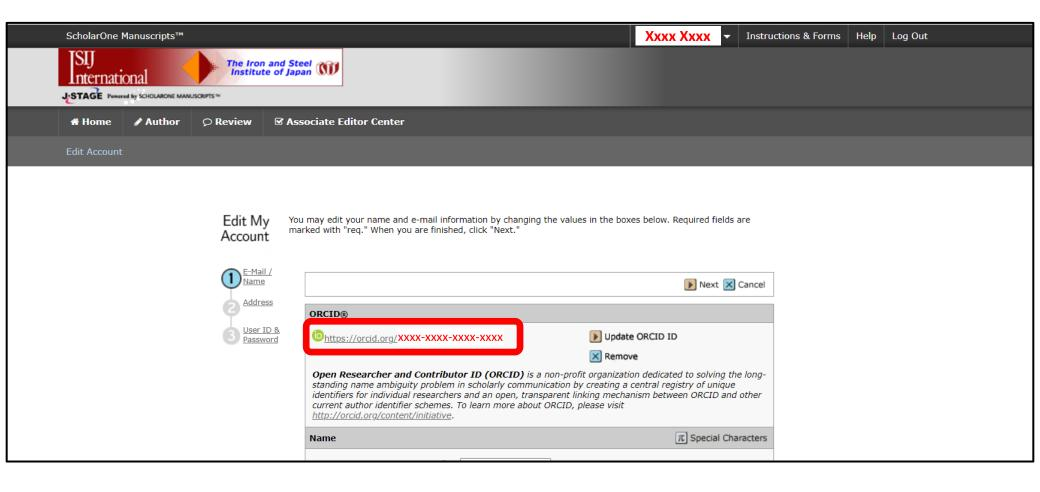


3) Association between your ScholarOne account and ORCID iD



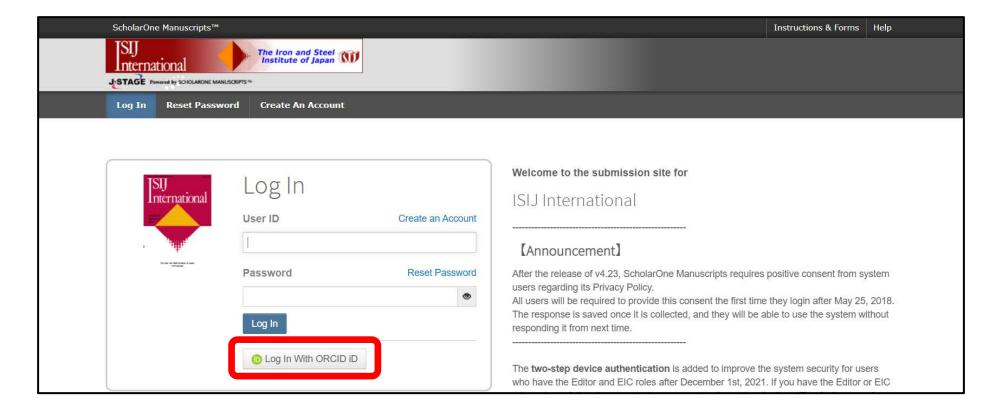
When your ScholarOne account is not associated with the ORCID iD, the following window appears.





When the association is successfully done or your ORCID iD has been already associated, you may see this window.

Please confirm that your ORCID iD is shown.



Merits to associate your ScholarOne account and ORCID iD:

- 1) Your publication information is automatically registered to your ORCID iD record via ISIJ Crossref.
 - * Necessary to approve the authentication email from Crossref at the first time
- 2) The electrical hyperlink to your ORCID iD is added to the publication PDF file.
- 3) You may log in the ScholarOne sites by your ORCID iD if accounts are associated (See above).
 - * Not necessary to memorize your "many" ScholarOne accounts if all are associated with your ORCID iD.